

A guide for people with learning disabilities

Developed by Care Management Group and CHANGE

Contents



Introduction



What people like to do online



Types of online abuse



How to keep safe online



Page 12 Warning signs that you are not safe



What to do if you have a problem



Organisations and wordbank

Introduction



This easy read guide is about how to keep safe online including using the internet and social media.




The guide looks at different types of online abuse you can experience and what to do if you feel you are unsafe.



The guide also shows you the types of things you can do to keep safe online and warning signs that you may be experiencing online abuse.



The guide was created by the Care Management Group and CHANGE after focus groups with people supported by CMG.




Types of online abuse



Discrimination

This is when someone is abusive to you because of, for example, your race, gender, age, sexuality, religion, appearance, or disability.



Exploitation

This is when someone abuses you to get something out of it for themselves. Grooming, Matecrime, Sexting, Hacking, and financial abuse are types of exploitation.



Psychological

This is when someone tries to effect your emotions by abusing you. Verbal abuse, Trolling, Harrassment, Stalking, Cyber bullying, and controlling behaviour are types of psychological abuse.





Be careful about email and charity scams



Always log out of accounts



Install antivirus software




Go online with someone you trust



How to keep safe online

What you look at

information



Change your passwords regularly

Don't give out

personal

Talk to someone you know before signing up for online loans or gambling sites

security settings

on your computer

Don't download anything illegally



Don't click on links or popups if you haven't heard of the site



password: baconandeggs99 new password: cheeseandbiscuits42





A virtual stranger can be a risk



Keep your profile hidden and check your security settings



You are in control



Only add people you know



Don't send naked pictures of yourself to anyone



How to keep safe online

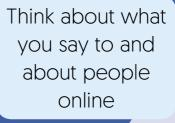
Don't give out your location e.g. snapchat



Don't accept strangers as friends

Relationships Don't talk to

It's okay to say No




she is a silly bitch.....






people you don't






Keeping safe on dating websites



Talk to someone in your support network and let them know if you are thinking of signing up for a dating website.



Take your time when building relationships. Remember to follow all the points on how to keep safe online and look out for warning signs that you may be unsafe.



Always let someone in your support network know if you are going to meet someone you have met on a dating website.

Keeping your location safe



Never give out your location, your address, or where your live when you are online.



Some apps such as Snapchat let other people know your location when you are online. This can make you vulnerable.

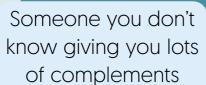


Always hide your location on your apps and devices. If you don't how to do this ask someone you trust to help you.

To hide your location on snapchat follow these instructions:

https://support.snapchat.com/en-GB/article/location-snap-map







Strangers from abroad talking to you



Strangers asking you for things like money



Strangers asking to meet in a private place



Someone you don't know asking to be your girlfriend or boyfriend



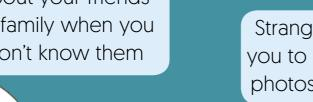
Warning signs that you

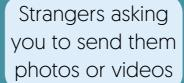
are not safe



Suspicious emails in your inbox

Strangers talking about your friends or family when you don't know them





Strangers asking you lots of personal questions









What to do if you have a problem



Come offline

If you feel unsafe online or are experiencing abuse come offline until the issue is resolved.



Report it

If you are on a social media site such as facebook or twitter report any abusive behaviour.



Block it

Block any abusive people on all your devices, on social media, and block any abusive emails as spam.



Contact the police

If you are experiencing abuse online contact the police about the issue.

Talk to someone you trust

Talk to someone in your support

with what is happening. This could

network that can help you deal

be a support worker, friend or

family member.



Keep any evidence

Don't immediately delete any messages, emails, photos or videos you get. Keep them as you may be able to use them as evidence of the abuse.



Contact other organisations

There are organisations that may be able to help you and give you advice. There is a list on the next page.





Organisations to contact

Hatecrime UK

Tel: 0808 802 1155

www.stophateuk.org/report-learning-disability-hate-crime/

Bullying UK

Tel: 0808 800 2222

www.bullying.co.uk/cyberbullying/

Child exploitation and online protection command

www.ceop.police.uk/safety-centre/

Truevision

Local Police Tel: 101

www.report-it.org.uk/home

Samaritans

Tel: 116 123

www.samaritans.org

Safer Net

Tel: 0300 123 2040

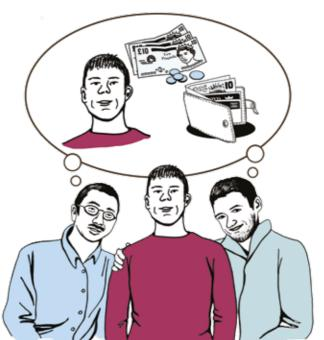
www.safernet.org.uk/for-people-with-ld

Wordbank



Grooming

Grooming is when someone builds a relationship with you so they can take advantage of you.



Mate Crime

Mate Crime is when someone pretends to be your friend so they can abuse you.



Sexting

Sexting is sending sexual messages, photos or videos by mobile phone.

Wordbank



Cyberbullying

Cyberbullying is bullying behaviour that happens online or over electronic devices.

Thank you to everyone who attended the focus groups and shared their experiences so this guide could be produced.



Trolling

Trolling is posting offensive or abusive messages on social media sites to anger someone.



Stalking

Stalking is when someone follows what you are doing with out you knowing.





Keeping

Safe

Online

A guide for people with learning disabilities

